UNITED STATES SECURITIES AND EXCHANGE COMMISSION

Washington, D.C. 20549

FORM 8-K

Current Report Pursuant to Section 13 or 15(d) of the Securities Exchange Act of 1934

Date of Report (Date of earliest event reported): **January 11, 2021**

SURO CAPITAL CORP.

(Exact name of registrant as specified in its charter)

Maryland (State or other jurisdiction of incorporation)

1-35156

(Commission File Number)

27-4443543 (I.R.S. Employer Identification No.)

One Sansome Street Suite 730 San Francisco, CA 94104

(Address of principal executive offices and zip code)

Registrant's telephone number, including area code: (650) 235-4769

Check the appropriate box below if the Form 8-K is intended provisions:	led to simultaneously satisfy the filing	obligation of the registrant under any of the following
\square Written communications pursuant to Rule 425 under t	he Securities Act (17 CFR 230.425)	
\square Soliciting material pursuant to Rule 14a-12 under the	Exchange Act (17 CFR 240.14a-12)	
☐ Pre-commencement communications pursuant to Rule	2 14d-2(b) under the Exchange Act (17	7 CFR 240.14d-2(b))
☐ Pre-commencement communications pursuant to Rule	e 13e-4(c) under the Exchange Act (17	7 CFR 240.13e-4(c))
Securitie	es registered pursuant to Section 12(b)	of the Act:
Title of each class:	Trading symbol:	Name of each exchange on which registered:
Common Stock, par value \$0.01 per share	SSSS	Nasdaq Capital Market
Indicate by check mark whether the registrant is an emergi Rule 12b-2 of the Securities Exchange Act of 1934 (17 CF		e 405 of the Securities Act of 1933 (17 CFR §230.405) or
Emerging growth company \square		
If an emerging growth company, indicate by check mark if revised financial accounting standards provided pursuant t		he extended transition period for complying with any new or \Box

Item 2.02. Results of Operations and Financial Condition.

On January 11, 2021, SuRo Capital Corp. (the "Company") issued a press release containing preliminary estimates of its results for the fiscal quarter and year ended December 31, 2020 (the "Press Release"). A copy of the Press Release is included as Exhibit 99.1 to this Current Report on Form 8-K and is incorporated into this Item 2.02 by reference.

The information disclosed under this Item 2.02, including the information set forth in Exhibit 99.1 hereto, is being "furnished" and shall not be deemed "filed" for purposes of Section 18 of the Securities Exchange Act of 1934, as amended (the "Exchange Act"), or otherwise. The information in this Item 2.02 shall not be incorporated by reference into any registration statement or other document pursuant to the Securities Act of 1933, as amended, or into any filing or other document pursuant to the Exchange Act, except as otherwise expressly stated in any such filing.

Item 8.01. Other Events.

Preliminary Estimates and Investment Portfolio Update

On January 11, 2021, the Company disclosed the following information in the Press Release.

Preliminary Estimates of Results for the Three Months and Year Ended December 31, 2020

As previously reported, the Company's net assets totaled approximately \$252.7 million, or \$12.46 per share, at September 30, 2020, and approximately \$199.9 million, or \$11.38 per share as of December 31, 2019. As of December 31, 2020, the Company's net asset value is estimated to be between \$15.00 and \$15.50 per share. This range includes a customary discount to the year-end pricing of Palantir Technologies, Inc. public common shares as those shares were subject to certain lock up provisions at year-end.

Investment Portfolio Update

At December 31, 2020, the Company held positions in 27 portfolio companies – all privately-held with the exception of Palantir Technologies, Inc.

During the three months ended December 31, 2020, the Company made the following investments:

Portfolio Company	Investment	Transaction Date	Amount
Blink Health Inc.	Preferred Shares, Series A & Series C	10/27/2020	\$10.0 million
Enjoy Technology, Inc. ⁽¹⁾	Convertible Note	11/30/2020	\$0.5 million
GreenAcreage Real Estate Corp. (1)	Common Shares	12/29/2020	\$1.0 million
Residential Homes For Rent, LLC (d/b/a Second Avenue)	Preferred Shares, Series A	12/23/2020	\$1.5 million
Residential Homes For Rent, LLC (d/b/a Second Avenue)	Secured Term Loan	12/23/2020	\$3.0 million

⁽¹⁾ Represents a follow-on investment.

During the three months ended December 31, 2020, the Company exited or received proceeds from the following investments:

Average ivel share	Average	Net	Share
--------------------	---------	-----	-------

Portfolio Company	Transaction Date	Shares Sold	Price ⁽¹⁾	Net Proceeds	Realized Gain
Palantir Technologies, Inc. ⁽²⁾	Various	754,738	\$10.04	\$7.6 million	\$5.4 million
Palantir Lending Trust SPV I ⁽³⁾	Various	N/A	N/A	\$8.7 million ⁽⁴⁾	\$1.0 million ⁽⁵⁾

- (1) The average net share price is the net share price realized after deducting all commissions and fees on the sale(s), if applicable.
- (2) As of December 31, 2020, the Company holds 4,618,952 public shares of Palantir Technologies, Inc. common stock. Of the remaining common shares of Palantir Technologies, Inc. held by the Company, all are subject to certain lock-up restrictions
- (3) The Palantir Lending Trust SPV I promissory note was initially collateralized with 2,260,000 Class A common shares of Palantir Technologies, Inc. to which the Company retains a beneficial equity upside interest. As of December 31, 2020, 1,312,290 Class A common shares remain in Palantir Lending Trust SPV I, all of which are subject to certain lock-up restrictions.
- (4) As of December 31, 2020, \$8.7 million has been received from Palantir Lending Trust SPV I. Of the proceeds received, approximately \$6.9 million fully repaid the outstanding principal, approximately \$0.8 million was attributed to the accrued guaranteed interest, and \$1.0 million was generated by the Equity Participation in Underlying Collateral. As of December 31, 2020, the balance of the loan and all guaranteed interest has been fully repaid.
- (5) The realized gain from the Company's investment in Palantir Lending Trust SPV I is generated by the proceeds from the sale of a portion of the shares collateralizing the existing promissory note to Palantir Lending Trust SPV I and attributable to the Equity Participation in Underlying Collateral.

Preliminary Estimates and Guidance

The preliminary financial estimates provided herein are unaudited and have been prepared by, and are the responsibility of, the management of the Company. Neither the Company's independent registered public accounting firm, nor any other independent accountants, have audited, reviewed, compiled, or performed any procedures with respect to the preliminary financial data included herein. Actual results may differ materially.

The Company expects to announce its fourth quarter and year end results in early March 2021.

Investor Presentation

In addition, on January 12, 2021, the Company issued an investor presentation (the "Investor Presentation"), which the Company expects to present at an investor conference to be held on January 13, 2021 and January 14, 2021. A copy of the Investor Presentation is included as Exhibit 99.2 to this Current Report on Form 8-K and is incorporated into this Item 8.01 by reference.

Forward-Looking Statements

Statements included herein, including statements regarding the Company's beliefs, expectations, intentions, or strategies for the future, may constitute "forward-looking statements". The Company cautions that any forward-looking statements are not guarantees of future performance and that actual results or developments may differ materially from those projected or implied in these statements. All forward-looking statements involve a number of risks and uncertainties, including the impact of the coronavirus (COVID-19) pandemic and any market volatility that may be detrimental to our business, our portfolio companies, our industry, and the global economy, that could cause actual results to differ materially from the plans, intentions, and expectations reflected in or suggested by the forward-looking statements. Risk factors, cautionary statements, and other conditions which could cause the Company's actual results to differ from management's current expectations are contained in the Company's filings with the Securities and Exchange Commission. The Company undertakes no obligation to update any forward-looking statement to reflect events or circumstances that may arise after the date of this Current Report on Form 8-K.

Item 9.01 Financial Statements and Exhibits.

Exhibit No. Description

Exhibit 99.1 Press Release dated January 11, 2021*
Exhibit 99.2 Investor Presentation dated January 12, 2021

^{*} The press release attached hereto as Exhibit 99.1 is "furnished" and not "filed," as described in Item 2.02 of this Current Report on Form 8-K.

SIGNATURE

Pursuant to the requirements of the Securities Exchange Act of 1934, as amended, the Registrant has duly caused this report to be signed on its behalf by the undersigned hereunto duly authorized.

Date: January 12, 2021 SURO CAPITAL CORP.

By: /s/ Allison Green

Allison Green

Chief Financial Officer, Chief Compliance Officer,

Treasurer and Corporate Secretary



SuRo Capital Corp. Fourth Quarter and Fiscal Year 2020 Preliminary Investment Portfolio Update

Net Asset Value Increased to an Anticipated \$15.00 to \$15.50 Per Share from \$12.46 at September 30, 2020, Adjusted for \$0.47 Per Share in Dividends

SAN FRANCISCO, CA., January 11, 2021 (GLOBE NEWSWIRE) – <u>SuRo Capital Corp.</u> ("SuRo Capital", the "Company", "we", "us", and "our") (Nasdaq: <u>SSSS</u>) today provided the following preliminary update on its investment portfolio for the fourth quarter and fiscal year ended December 31, 2020.

"Given current volatility in the financial markets, increased M&A activity, and exciting updates within our portfolio, we are providing a preliminary quarter and fiscal year-end update for our shareholders. Based on information presently available, for the quarter and year-ended December 31, 2020, we anticipate SuRo Capital's net asset value to be approximately \$15.00 to \$15.50 per share, inclusive of the effects of the \$0.47 per share in dividends declared in the fourth quarter," said Mark Klein, Chairman and Chief Executive Officer of SuRo Capital. "During the fourth quarter, we made a new equity investment in Blink Health Inc., new equity and debt investments in Residential Homes For Rent, LLC (d/b/a Second Avenue), and participated in follow-on investments in Enjoy Technology, Inc. and GreenAcreage Real Estate Corp., Inc. Our investment pipeline remains robust and we continue to pursue exciting transactions within both the debt and equity markets."

As previously reported, SuRo Capital's net assets totaled approximately \$252.7 million, or \$12.46 per share, at September 30, 2020, and approximately \$199.9 million, or \$11.38 per share as of December 31, 2019. As of December 31, 2020, SuRo Capital's net asset value is estimated to be between \$15.00 and \$15.50 per share. This range includes a customary discount to the year-end pricing of Palantir Technologies, Inc. public common shares as those shares were subject to certain lock up provisions at year-end.

Investment Portfolio Update

At December 31, 2020, SuRo Capital held positions in 27 portfolio companies – all privately-held with the exception of Palantir Technologies, Inc.

During the three months ended December 31, 2020, SuRo Capital made the following investments:

		Transaction	
Portfolio Company	Investment	Date	Amount
Blink Health Inc.	Preferred Shares, Series A & Series C	10/27/2020	\$10.0 million
Enjoy Technology, Inc. ⁽¹⁾	Convertible Note	11/30/2020	\$0.5 million
GreenAcreage Real Estate Corp. (1)	Common Shares	12/29/2020	\$1.0 million
Residential Homes For Rent, LLC (d/b/a Second Avenue)	Preferred Shares, Series A	12/23/2020	\$1.5 million
Residential Homes For Rent, LLC (d/b/a Second Avenue)	Secured Term Loan	12/23/2020	\$3.0 million

⁽¹⁾ Represents a follow-on investment.

During the three months ended December 31, 2020, SuRo Capital exited or received proceeds from the following investments:

Portfolio Company	Transaction Date	Shares Sold	Price ⁽¹⁾	Net Proceeds	Realized Gain
Palantir Technologies, Inc. ⁽²⁾	Various	754,738	\$10.04	\$7.6 million	\$5.4 million
Palantir Lending Trust SPV I ⁽³⁾	Various	N/A	N/A	\$8.7 million ⁽⁴⁾	\$1.0 million ⁽⁵⁾

- (1) The average net share price is the net share price realized after deducting all commissions and fees on the sale(s), if applicable.
- (2) As of December 31, 2020, SuRo Capital holds 4,618,952 public shares of Palantir Technologies, Inc. common stock. Of the remaining common shares of Palantir Technologies, Inc. held by SuRo Capital, all are subject to certain lock-up restrictions.
- (3) The Palantir Lending Trust SPV I promissory note was initially collateralized with 2,260,000 Class A common shares of Palantir Technologies, Inc. to which SuRo Capital retains a beneficial equity upside interest. As of December 31, 2020, 1,312,290 Class A common shares remain in Palantir Lending Trust SPV I, all of which are subject to certain lock-up restrictions.
- (4) As of December 31, 2020, \$8.7 million has been received from Palantir Lending Trust SPV I. Of the proceeds received, approximately \$6.9 million fully repaid the outstanding principal, approximately \$0.8 million was attributed to the accrued guaranteed interest, and \$1.0 million was generated by the Equity Participation in Underlying Collateral. As of December 31, 2020, the balance of the loan and all guaranteed interest has been fully repaid.
- (5) The realized gain from SuRo Capital's investment in Palantir Lending Trust SPV I is generated by the proceeds from the sale of a portion of the shares collateralizing the existing promissory note to Palantir Lending Trust SPV I and attributable to the Equity Participation in Underlying Collateral.

Preliminary Estimates and Guidance

The preliminary financial estimates provided herein are unaudited and have been prepared by, and are the responsibility of, the management of SuRo Capital. Neither our independent registered public accounting firm, nor any other independent accountants, have audited, reviewed, compiled, or performed any procedures with respect to the preliminary financial data included herein. Actual results may differ materially.

The Company expects to announce its fourth quarter results in early March 2021.

Forward-Looking Statements

Statements included herein, including statements regarding SuRo Capital's beliefs, expectations, intentions, or strategies for the future, may constitute "forward-looking statements". SuRo Capital cautions you that forward-looking statements are not guarantees of future performance and that actual results or developments may differ materially from those projected or implied in these statements. All forward-looking statements involve a number of risks and uncertainties, including the impact of the COVID-19 pandemic and any market volatility that may be detrimental to our business, our portfolio companies, our industry, and the global economy, that could cause actual results to differ materially from the plans, intentions, and expectations reflected in or suggested by the forward-looking statements. Risk factors, cautionary statements, and other conditions which could cause SuRo Capital's actual results to differ from management's current expectations are contained in SuRo Capital's filings with the Securities and Exchange Commission. SuRo Capital undertakes no obligation to update any forward-looking statement to reflect events or circumstances that may arise after the date of this press release.

About SuRo Capital Corp.

SuRo Capital Corp. (Nasdaq: <u>SSSS</u>) is a publicly traded investment fund that seeks to invest in high-growth, venture-backed private companies. The fund seeks to create a portfolio of high-growth emerging private companies via a repeatable and disciplined investment approach, as well as to provide investors with access to such companies through its publicly traded common stock. SuRo Capital is headquartered in San Francisco, CA. Connect with the company on Twitter, LinkedIn, and at www.surocap.com.

Contact

SuRo Capital Corp. (650) 235-4769 IR@surocap.com

Media Contact

Bill Douglass Gotham Communications, LLC Communications@surocap.com



Forward Looking Statements

Statements included herein, including statements regarding SuRo Capital Corp.'s ("SuRo Capital", "SSSS", "we", "us" or "our") beliefs, expectations, intentions or strategies for the future, may constitute "forward-looking statements". SuRo Capital cautions you that forward-looking statements are not guarantees of future performance and that actual results or developments may differ materially from those projected or implied in these statements. All forward-looking statements involve a number of risks and uncertainties, including the impact of the COVID-19 pandemic and any market volatility that may be detrimental to our business, our portfolio companies, our industry, and the global economy, that could cause actual results to differ materially from the plans, intentions and expectations reflected in or suggested by the forward-looking statements. Risk factors, cautionary statements and other conditions which could cause SuRo Capital's actual results to differ from management's current expectations are contained in SuRo Capital's filings with the Securities and Exchange Commission ("SEC"). SuRo Capital undertakes no obligation to update any forward-looking statement to reflect events or circumstances that may arise after the date hereof.

Certain information discussed in this presentation (including information relating to portfolio companies) was derived from third-party sources and has not been independently verified. SuRo Capital makes no representation or warranty with respect to this information.

The following slides contain summaries of certain financial and statistical information about SuRo Capital. The information contained in this presentation is summary information intended to be considered in connection with review of our SEC filings and other public announcements we may make, by press release or otherwise, from time to time. We undertake no duty or obligation to publicly update or revise the information contained in this presentation unless required to do so by law. In addition, information related to past performance, while it may be helpful as an evaluative tool, is not indicative of future results, the achievement of which cannot be assured. You should not view the past performance of SuRo Capital or any of its portfolio companies, or information about the market, as indicative of SuRo Capital's or any of its portfolio companies' future results. The performance data stated herein may have been due to extraordinary market or other conditions, which may not be duplicated in the future. Current performance may be lower or higher than the performance data quoted. This presentation does not constitute an offer to sell or the solicitation of an offer to buy any securities of SuRo Capital.

2



SuRo Capital Presenters



Mark Klein Chairman & Chief Executive Officer

- Chairman & CEO of SuRo Capital since 2017 and a director since 2011, Mark spearheaded the firm's rebranding from GSV Capital in 2019
- Director of Churchill Capital Corp II & Churchill Capital Corp III, SPACs that raised \$690M & \$1.1B in IPOs on the NYSE Jun. 2019 & Feb. 2020, respectively
- Earned a B.B.A. from Emory University & an MBA from the J. L. Kellogg School of Management at Northwestern University



Allison Green
Chief Financial Officer & Chief Compliance Officer

- Joined SuRo Capital as Controller in 2017 and has overseen financial reporting and other operations since the March 2019 internalization
- Former Controller at Rise Companies Corp, a crowdfunded real estate investment platform, and at the Girl Scout Council of the Nation's Capital (post-ProInspire Fellowship); began her career at The Carlyle Group and Deloitte
- Earned a B.S. in Finance and a B.S. in Accounting from the University of Southern California



Keri Findley Sr. Managing Director

- Former Partner at Third Point LLC, a hedge fund founded & run by Daniel Loeb, from 2009 to 2017, having joined the firm to start & build its structured credit business
- Advisor at 8VC, a venture capital firm founded by Joe Lonsdale, and on the board of directors of Point Digital, Shogun, and tokenvault
- Earned a B.S. in Operations Research from Columbia University



SuRo Capital Overview

Overview

- SuRo Capital, formerly Sutter Rock Capital and GSV Capital, is a Nasdaq-listed BDC (NASDAQ:SSSS) designed to provide access to high-growth, venturecapital-backed emerging private companies
- Driven by fundamental structural changes in the IPO market, favorable growth and value creation are increasingly taking place in the private marketplace. As a liquid, publicly traded stock, SuRo Capital is a unique vehicle that provides public investors access to this attractive asset class

Fast Facts

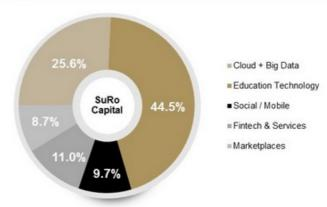


- (1) As of September 30, 2020, Assets Under Management includes total assets less investments in U.S. Treasuries plus cash outlay for investments in U.S. Treasuries.
 (2) As of September 30, 2020.
 (3) As a percentage of total investment at fair market value as of September 30, 2020. "Sustainability" investment theme accounts for approximately 0.5% of total investment portfolio at fair value.





Key Investment Themes(3)



SuRo Capital's Top 5 positions accounted for approximately 71% of the investment portfolio at fair value, excluding treasuries, as of 9/30/20

Top 5 Positions = 71% of Total Investment Portfolio at Fair Value

Based on Total Investment Portfolio Fair Value of \$215.4M as of September 30, 2020, Excluding Treasuries

		Cost Basis (in \$M)	Fair Value (in \$M)	% of Investment Portfolio
1	coursera	\$17.4	\$52.7	24.5%
2	Q Palantir	\$15.1	\$46.7	21.7%
3	Course Hero	\$5.0	\$31.8	14.8%
4	nextdoor	\$10.0	\$10.6	4.9%
5	OZY	\$10.9	\$10.3	4.8%
		\$58.4	\$152.1	70.6%

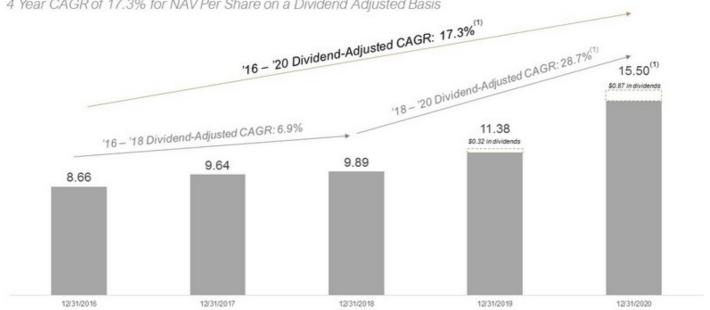
 SuRo Capital's Top 5 positions accounted for approximately 71% of the investment portfolio at fair value, excluding treasuries, as of 9/30/20

Note: Total may not sum due to rounding.



Historical NAV Per Share Including Dividends

4 Year CAGR of 17.3% for NAV Per Share on a Dividend Adjusted Basis





(1) Represents top end of SuRio Capital's anticipated NAV per share range of \$15.00 to \$15.50 as of December 31, 2020, as announced on January 11, 2021, based on information currently available.

Select Current & Previous Portfolio Companies

























































Targeted Approach on Late-Stage Equity Opportunities

■ SuRo Capital has been successful investing in late-stage companies and monetizing investments via IPO













COURSEIG





■ SuRo Capital continues to invest alongside top VCs and institutional investors including 8VC, Bain Capital Ventures, Fidelity Investments, Franklin Templeton, and Kleiner Perkins,

Investment Size
Top-Tier Management Team
Late Stage
High Growth
Top VCs

RENT THE RUNWAY	HEALIH	Codiscia
\$5.0M ⁽¹⁾	\$10.0M	\$2.8M Follow-On Investment
√	✓	✓
✓	✓	✓
✓	✓	✓
Bain Capital Ventures, Kleiner Perkins, Fidelity, Franklin Templeton, T. Rowe Price	Fidelity, 8VC, Teamworthy Ventures, Melo7 Tech, The K Fund	Kleiner Perkins, NEA, Future Fund, LearnCapital, SEEK Capital



SuRo Capital Private Credit Strategy

- Following the appointment of Keri Findley as a Senior Managing Director & Senior Member of the Investment Committee in February 2020, SuRo Capital has expanded its strategy to include debt and credit investments, broadening its suite of capital solutions to current and prospective portfolio companies
- Opportunities include asset-backed loans to capital intensive businesses or businesses with meaningful deferred revenue in order to support near-term capital needs
 - Asset-backed loans in this space command attractive interest rates, often coupled with the ability to participate in equity upside through warrants assigned to the lender upon funding
 - This complementary investment strategy highlights the priority to drive shareholder value as it is expected to generate recurring investment interest income and, over time, could result in a regular dividend stream to shareholders
- SuRo Capital has made two asset-backed debt investments since the launch of the Private Credit Strategy in February 2020

	SECOND AVENUE	Q Palantir LENDING TRUST
Debt Investment Size	\$3.0M	\$6.9M ⁽¹⁾
Asset-Backed Loan	✓	✓
Equity Participation or Upside Component	✓	✓
Generates Interest Income	✓	✓



Source: Pitchbook company profile.

(1) As of December 31, 2020, \$8.7M has been received from Palantir Lending Trust SPV I. Of the proceeds received, approximately \$6.9M fully repaid the outstanding principal, approximately \$0.8M mas attributed to the accrued guaranteed interest, and \$1.0M was generated by the Equity Participation in Underlying Collateral. As of December 31, 2020, the balance of the loan an all guaranteed interest has been fully repaid.

9

SuRo Capital: Pre-SPAC Merger PIPEs

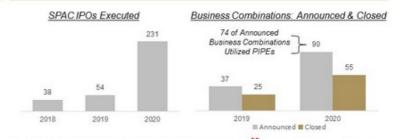
SuRo Capital Has Committed to Invest \$10M in Skillsoft Via a Pre-SPAC Merger PIPE in Churchill Capital II

Total SPAC Issuance (\$B)(1)

We are uniquely positioned to leverage our proprietary access to private investment in public equity ("PIPE") \$81.5 opportunities in SPAC mergers as we continue to invest in late-stage growth companies with institutional backing and attractive time horizons \$13.3 \$10.8 \$10.3 \$4.2 \$3.8 \$1.4 \$1.4

2014

SPAC Statistics: IPOs Executed & Business Combinations(2)



Q4 2020 Investment Commitment(3) skillsoft*

- Skillsoft and Global Knowledge are market leaders in the end-to-end corporate learning market, providing a robust content library across several verticals and modalities
 - · The transaction creates the largest corporate learning company in the global \$288 corporate eLearning market
- · SuRo Capital Commitment: \$10M via a pre-SPAC merger PIPE
- On October 14, 2020, Churchill Capital II announced its agreement to acquire Skillsoft and Global Knowledge in a \$1.5B transaction
 - Values the proforma entity at 7.6x PF EBITDA; 2.2x PF Revenue; and 5.6x Levered Free Cash Flow
- Churchill Capital II will contribute up to \$697M of cash raised during its initial public offering in June 2019
 - · In addition, Churchill Capital II expects more than \$170M in common equity through PIPE commitments

January 2021



2010 2011 2012 2013

2017

2015 2016

(1) Citigroup's "Citi SPAC 2020 Year-in-Review" from December 2020.

(2) IPOs with greater than \$100M in transaction value. Citigroup's "Cit SPAC 2020 Year-in-Review" from December 2020.

(3) Company statistics at time of Churchill Capital II is transaction announcement. Based on acquisition values of Skillsoft a

2018

2019

nt. Based on acquisition values of Skillsoft and Global Knowledge. Skillsoft multiples based on midpoint of FYE 1/31/23E range.

Investment Activity: Blink Health



Q4 2020

Blink Health Overview

- Blink Health is a digital pharmacy platform that allows consumers to pay the best possible price for their prescription drugs
- Provides manufacturers and health systems real time analytics centered around prescription and fill data with Blink Health's Pharmacy-as-a-Service
- Increases EBITDA per claim for pharmacy partners from traditional cash coupon providers

Investment Opportunity

- As the market leader in the Pharmacy-as-a-Service space, Blink Health is uniquely positioned to disrupt the existing supply chain by challenging incumbent "middlemen" to reimburse pharmacies more and provide patients lower drug prices
- While other competitors in the DTC pharmacy space (Amazon, Alto, etc.) and the cash coupon provider space (GoodRx, Inside Rx, etc.) experience pricing pressure from Pharmacy Benefit Managers, Blink Health is insulated from this given its direct involvement with manufacturers

SuRo Capital Investment

- SuRo Capital purchased \$5M of Blink Health Series A Preferred stock and \$5M of Blink Health Series C Preferred stock in the fourth quarter of 2020
- Given the large addressable market and proven success of Blink Health to disrupt the existing supply chain, we believe there is significant upside with this investment as Blink Health continues to invest in its digital platform

Select Investors



11



Sources: www.blinkhealth.com.Pitchbook.company.profile

Investment Activity: Second Avenue



Q4 2020

Second Avenue Overview

- Second Avenue is a full-service single-family rental platform offering innovative solutions to home buyers, sellers, renters, and investors
- The company's proprietary platform offers landlords and investors real-time reporting on property management, increased sourcing capabilities, valuations, and lead management
- The company is split into an OpCo, containing the tech-enabled rental platform, and a PropCo, which facilitates SFR investments from outside investors through an SPV structure
- Second Avenue's management experience and platform enables investors of all sizes to generate above-market returns by leveraging the proven tools and economies of scale traditionally reserved for only the largest institutional investors
- Mike Rothman, Chairman and CEO of Second Avenue, has spent the past 20 years disrupting the commercial and residential services industry, most recently as the founder of SMS Assist, the nation's largest tech-enabled maintenance provider

SuRo Capital Investment

- SuRo Capital Investment: \$4.5M
- As part of our previously announced private credit initiatives, SuRo Capital structured a secured term loan with Second Avenue of \$3M
 - . Term: 36 months with a minimum interest term of 18 months
 - Interest Rate: 15%
 - <u>Secured Interest</u>: The loan is secured against incentive fees earned within Second Avenue's various SPVs
- In addition to the debt investment, SuRo Capital invested \$1.5M in Second Avenue's Series A Preferred round



Sources: www.secondavenue.com

Investment Activity: Enjoy Technology (Follow-On)



Q4 2020

Enjoy Overview

- · Founded in 2015 and headquartered in Silicon Valley, Enjoy operates white-glove same-day delivery and setup service for phones and other products for free to telecom carriers' customers in their homes or other locations of their choice
- Since its first delivery, Enjoy has made over 1M customer visits and has grown its workforce to nearly 2,000 individuals

Company Update

- The company has continued to operate through the COVID-19 pandemic and quickly adapted with new social distancing delivery protocols to meet a surge in delivery demand
- Enjoy has several rapidly growing partnerships across the US, UK, & Canada, including with AT&T, British Telecom, Rogers, and Apple, making its services available to more than 200M customers(3)
 - Longer-term opportunities include fashion and beauty partnerships, although Enjoy is exclusively focused on consumer electronics today(4)

SuRo Capital Investment

- SuRo Capital Investment: \$5.5M(1), including a \$0.5M follow-on investment in a convertible note in Q4 2020
- The year 2020 was a breakout year for Enjoy as the COVID-19 pandemic accelerated the shift to online shopping and highlighted the criticality of Enjoy's deep engagement model to partners. This financing will support growth, including plans to hire 1,000 new technicians by year end to manage increased demand(2)

Select Investors











- (1) Excludes transaction costs.
 (2) Built in's "The Apple Store's Creator is Building A Premium Delivery Service" from December 8, 2020.
 (3) US Chamber of Commerce's "Interview with Ron Johnson of Enjoy" from February 22, 2020.
 (4) Porbes: "Ron Johnson Mode Apple Stores The Enry Of Retail And Target Hip, But This Startup May Be His Crowning Achievement" from January 17, 2020.
 Note: Company statistics at time of investment.

Investment Activity: GreenAcreage (Follow-On)

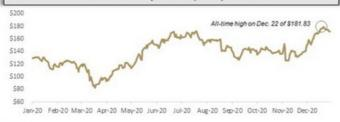


Q4 2020

GreenAcreage & Industry Overview

- GreenAcreage has a 20+ property, or approximately \$150M+, pipeline of real estate properties with Acreage, with ROFO on new properties
- U.S. spending on cannabis is projected to surpass \$20B by 2022, with global spending expected to reach \$31B during the period
- Commercial banks and traditional lenders currently will not lend directly to the cannabis industry, yet there is a significant need for capital by operators as they look to expand
- AFC Gamma, a newly-formed cannabis REIT, filed with the SEC in December 2020 to become the second publicly-listed cannabis REIT

Innovative Industrial Properties (IIPR) 2020 Share Price



SuRo Capital Investment

- SuRo Capital Investment: \$8.5M, including \$1.0M follow-on equity investment in Q4 2020
- The company continues to find new opportunities to deploy capital and hopes to take advantage of the easing of regulations and restrictions of cannabis usage throughout the U.S.

2020 Cannabis Legislation

- During the November 3, 2020 election, Arizona, Mississippi, Montana, New Jersey, and South Dakota all approved cannabis use with all states but Mississippi approving it for recreational use
- This brings the total number of states with fully legalized cannabis use to 15, and the total number of states that have either decriminalized the use of marijuana or allowed medical usage as well to 39
- There were no states in 2020 that denied cannabis legislation
- In December 2020, the U.S. House of Representatives passed the Marijuana Opportunity Reinvestment & Expungement (MORE) Act, which is centered around decriminalization and legalization of cannabis use



Sources: CapitaliQ, Ladenburg Thalmann's Innovative Industrial Properties, Inc. research report from December 23, 2020, www.govtrack.us.

Investment Activity: Coursera (Follow-On)



Q3 2020

Coursera Overview

- Coursera provides universal access to the world's best education, partnering with top universities and organizations to offer courses
- · More than 200 of the world's top universities and industry educators partner with Coursera to offer courses, specializations, certificates, and degree programs to more than 76M learners around the world

Company Update

- To support learners and employees affected by COVID-19, Coursera has launched a number of learning initiatives, including a Workforce Recovery Initiative to allow unemployed individuals to learn for free through Coursera, and a partnership with Google to help retrain workers who have lost their employment
- The impact of COVID-19 has accelerated demand for Coursera's consumer offerings, which have allowed schools to adapt to an online-only environment by providing Coursera-made online content for their
- Beyond short-term tailwinds associated with COVID-19 dislocation, Coursera sits at the forefront of a growing, long-term trend towards lifelong, mobile learning for students, consumers, and employees

SuRo Capital Investment

- SuRo Capital Investment: \$17.4M, including \$2.8M follow-on investment in Coursera's Series F financing
- On July 17, 2020, Coursera announced a \$130M Series F equity financing. According to *The Information*, the financing values Coursera at approximately \$2.5B
- The financing was led by New Enterprise Associates, and included participation from existing investors including SuRo Capital, Kleiner Perkins, SEEK Group, Learn Capital, and G Squared
- The Series F financing brings Coursera's total capital raised since inception to over \$460M, according to Pitchbook
- SuRo Capital initially invested in Coursera's June 2013 Series B

Select Investors















Sources: Pitchbook company profile, www.coursera.com, Cheddar's "Google and Skill's Will Be Crucial As We Adapt To The Post-Covid World" from July 26, 2020.

Highlighted Portfolio Companies



- SuRo Capital Position: \$31.8M(1)
- SuRo Capital Cost Basis: \$5.0M
- Provides an online learning platform where students and educators can access over 40M course materials, tutoring, and support resources
- More than 50,000 faculty across the United States, Canada, and Australia have joined the Course Hero educator community to share their resources
- Course Hero's online document library has been increasingly popular during the COVID-19 pandemic as students and teachers turn to online supplements to support their studies
- Raised \$80M over two tranches of Series B financing, as announced in February 2020 and August 2020, valuing the company at \$1.1B(3)
 - SuRo Capital led Course Hero's Series A financing in September 2014
- Has raised \$95M in venture funding to date⁽³⁾

Palantir

- SuRo Capital Position: \$46.7M(1.2)
- SuRo Capital Cost Basis: \$15.1M(2)
- On September 30, 2020, Palantir (NYSE: PLTR) began trading on the New York Stock Exchange via direct listing at \$9.50 per share
 - SuRo Capital sold 1,154,738 shares of PLTR as of December 31, 2020, and holds 4,618,952 shares of PLTR, all subject to lockup restrictions
- According to WSJ on September 22, 2020, the public listing comes as PLTR expects to generate \$1B in revenue this year and break even for the first time in its 16-year history
 - PLTR reported \$481.2M in revenue for the first half of 2020, with losses during the same period totaling \$164.7M
- At December 31, 2020 PLTR closed at \$23.55 per share, implying a \$41.0B market capitalization(5)

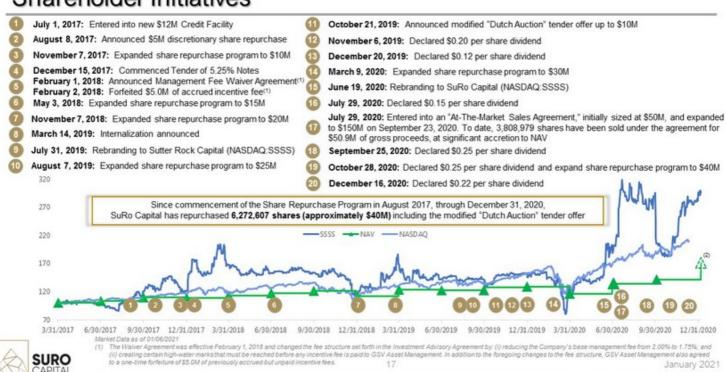
nextdoor

- SuRo Capital Position: \$10.6M(1)
- SuRo Capital Cost Basis: \$10.0M
- · Hyperlocal social networking platform designed to connect neighbors via news, group events and shared local services
- In response to COVID-19, Nextdoor launched its "Help Map" to allow neighbors to connect with individuals in need of support(4)
- A March 2020 CNBC interview with Sarah Friar, Nextdoor's CEO, indicated that Nextdoor had experienced an 80% month over month increase in daily active users in the month of March
- Raised \$170M in its September 2019 Series H financing round led by Riverwood Capital(5)
 - The funds will be used for recruitment as the company continues to cement itself as the essential local platform for neighbors around the globe
- Has raised \$468M in venture funding to date(5)

At september 3st, personner 3st, personner 3st, 2020 does not include share salesthat occurred during Q4 2020.
According to TechCrunch's "Course Hero, a Profitable EdTech Unicorn, Raises Rare Cash" from August 6, 2020 and Pitchbook:
According to even mentation com.
According to Pitchbook company profile.



Shareholder Initiatives



SURO

January 2021

(2) Reflects middle of SuRo Capital's anticipated NAV per share range of \$15.00 to \$15.50 as of December 31, 2020, as announced on January 11, 2021, based on information currently available